FROM THE MAY 2013 ISSUE

Grandma's Experiences Leave a Mark on Your Genes

Your ancestors' lousy childhoods or excellent adventures might change your personality, bequeathing anxiety or resilience by altering the epigenetic expressions of genes in the brain.

By Dan Hurley | Tuesday, June 11, 2013

RELATED TAGS: GENES & HEALTH



Alison Mackey/DISCOVER

[This article originally appeared in print as "Trait vs. Fate"]

Darwin and Freud walk into a bar. Two alcoholic mice - a mother and her son - sit on two bar stools, lapping gin from two thimbles.

The mother mouse looks up and says, "Hey, geniuses, tell me how my son got into this sorry state."

"Bad inheritance," says Darwin.

"Bad mothering," says Freud.

For over a hundred years, those two views — nature or nurture, biology or psychology — offered opposing explanations for how behaviors develop and persist, not only within a single individual but across generations.

And then, in 1992, two young scientists following in Freud's and Darwin's footsteps actually did walk into a bar. And by the time they walked out, a few beers later, they had begun to forge a revolutionary new synthesis of how life experiences could directly affect your genes — and not only your own life experiences, but those of your mother's, grandmother's and beyond.

The bar was in Madrid, where the Cajal Institute, Spain's oldest academic center for the study of neurobiology, was holding an international meeting. Moshe Szyf, a molecular biologist and geneticist at McGill University in Montreal, had never studied psychology or neurology, but he had been talked into attending by a colleague who thought his work might have some application. Likewise, Michael Meaney, a McGill neurobiologist, had been talked into attending by the same colleague, who thought Meaney's research into animal models of maternal neglect might benefit from Szyf's perspective.

"I can still visualize the place — it was a corner bar that specialized in pizza," Meaney says. "Moshe, being kosher, was interested in kosher calories. Beer is kosher. Moshe can drink beer anywhere. And I'm Irish. So it was perfect."

The two engaged in animated conversation about a hot new line of research in genetics. Since the 1970s, researchers had known that the tightly wound spools of DNA inside each cell's nucleus require something extra to tell them exactly which genes to transcribe, whether for a heart cell, a liver cell or a brain cell.

One such extra element is the methyl group, a common structural component of organic molecules. The methyl group works like a placeholder in a cookbook,



Michael Meaney, neurobiologist.

Owen Egan/McGill University

attaching to the DNA within each cell to select only those recipes — er, genes — necessary for that particular cell's proteins. Because methyl groups are attached to the genes, residing beside but separate from the double-helix DNA code, the field was dubbed epigenetics, from the prefix *epi* (Greek for over, outer, above).

Originally these epigenetic changes were believed to occur only during fetal development. But pioneering

studies showed that molecular bric-a-brac could be added to DNA in adulthood, setting off a cascade of cellular changes resulting in cancer. Sometimes methyl groups attached to DNA thanks to changes in diet; other times, exposure to certain chemicals appeared to be the cause. Szyf showed that correcting epigenetic changes with drugs could cure certain cancers in animals.

Geneticists were especially surprised to find that epigenetic change could be passed down from parent to child, one generation after the next. A study from Randy Jirtle of Duke University showed that when female mice are fed a diet rich in methyl groups, the fur pigment of subsequent offspring is permanently altered. Without any change to DNA at all, methyl groups could be added or subtracted, and the changes were inherited much like a mutation in a gene.



Moshe Szyf, molecular biologist and geneticist. McGill University

Now, at the bar in Madrid, Szyf and Meaney considered a hypothesis as improbable as it was profound: If diet and chemicals can cause epigenetic changes, could certain experiences — child neglect, drug abuse or other severe stresses — also set off epigenetic changes to the DNA inside the neurons of a person's brain? That question turned out to be the basis of a new field, behavioral epigenetics, now so vibrant it has spawned dozens of studies and suggested profound new treatments to heal the brain.

According to the new insights of behavioral epigenetics, traumatic experiences in our past, or in our recent ancestors' past, leave molecular scars adhering to our DNA. Jews whose great-grandparents were chased from their Russian shtetls; Chinese whose

grandparents lived through the ravages of the Cultural Revolution; young immigrants from Africa whose parents survived massacres; adults of every ethnicity who grew up with alcoholic or abusive parents — all carry with them more than just memories.

Like silt deposited on the cogs of a finely tuned machine after the seawater of a tsunami recedes, our experiences, and those of our forebears, are never gone, even if they have been forgotten. They become a part of us, a molecular residue holding fast to our genetic scaffolding. The DNA remains the same, but psychological and behavioral tendencies are inherited. You might have inherited not just your grandmother's knobby knees, but also her predisposition toward depression caused by the neglect she suffered as a newborn.

Or not. If your grandmother was adopted by nurturing parents, you might be enjoying the boost she received thanks to their love and support. The mechanisms of behavioral epigenetics underlie not only deficits and weaknesses but strengths and resiliencies, too. And for those unlucky enough to descend from miserable or withholding grandparents, emerging drug treatments could reset not just mood, but

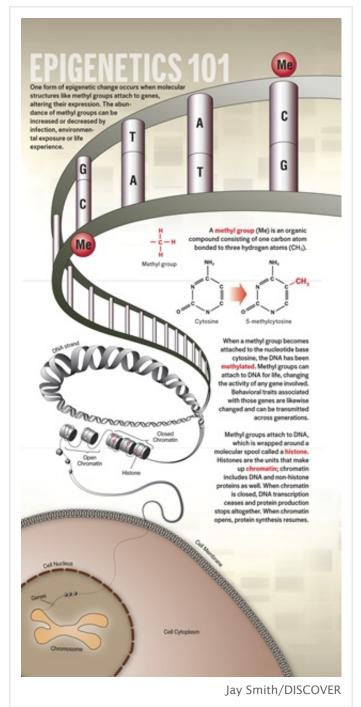
the epigenetic changes themselves. Like grandmother's vintage dress, you could wear it or have it altered. The genome has long been known as the blueprint of life, but the epigenome is life's Etch A Sketch: Shake it hard enough, and you can wipe clean the family curse.

Voodoo Genetics

Twenty years after helping to set off a revolution, Meaney sits behind a wide walnut table that serves as his desk. A January storm has deposited half a foot of snow outside the picture windows lining his fourthfloor corner office at the Douglas Institute, a mental health affiliate of McGill. He has the rugged good looks and tousled salt-and-pepper hair of someone found on a ski slope — precisely where he plans to go this weekend. On the floor lays an arrangement of helium balloons in various stages of deflation. "Happy 60th!" one announces.

"I've always been interested in what makes people different from each other," he says. "The way we act, the way we behave — some people are optimistic, some are pessimistic. What produces that variation? Evolution selects the variance that is most successful, but what produces the grist for the mill?"

Meaney pursued the question of individual differences by studying how the rearing habits of mother rats caused lifelong changes in their offspring. Research dating back to the 1950s had shown that rats handled by humans for as little as five to 15 minutes per day during their first three weeks of life grew up to be calmer and less reactive to stressful environments compared with their non-handled littermates. Seeking to tease out the mechanism behind such an enduring effect, Meaney and others established that the benefit was not actually conveyed by the human handling.



Rather, the handling simply provoked the rats' mothers to lick and groom their pups more, and to engage more often in a behavior called arched-back nursing, in which the mother gives the pups extra room to suckle against her underside.

"It's all about the tactile stimulation," Meaney says.

In a landmark 1997 paper in *Science*, he showed that natural variations in the amount of licking and grooming received during infancy had a direct effect on how stress hormones, including corticosterone, were expressed in adulthood. The more licking as babies, the lower the stress hormones as grown-ups. It was almost as if the mother rats were licking away at a genetic dimmer switch. What the paper didn't explain was how such a thing could be possible.

"What we had done up to that point in time was to identify maternal care and its influence on specific genes," Meaney says. "But epigenetics wasn't a topic I knew very much about."

And then he met Szyf.



Alison Mackey/DISCOVER

Postnatal Inheritance

"I was going to be a dentist," Szyf says with a laugh. Slight, pale and balding, he sits in a small office at the back of his bustling laboratory — a room so Spartan, it contains just a single picture, a photograph of two embryos in a womb.

Needing to write a thesis in the late 1970s for his doctorate in dentistry at Hebrew University of Jerusalem, Szyf approached a young biochemistry professor named Aharon Razin, who had recently made a splash by publishing his first few studies in some of the world's top scientific journals. The studies were the first to show that the action of genes could be modulated by structures called methyl groups, a subject about which Szyf knew precisely nothing. But he needed a thesis adviser, and Razin was there. Szyf found himself swept up to the forefront of the hot new field of epigenetics and never looked back.

Until researchers like Razin came along, the basic story line on how genes get transcribed in a cell was neat and simple. DNA is the master code, residing inside the nucleus of every cell; RNA transcribes the code to build whatever proteins the cell needs. Then some of Razin's colleagues showed that methyl groups could attach to cytosine, one of the chemical bases in DNA and RNA.


It was Razin, working with fellow biochemist Howard Cedar, who showed these attachments weren't just brief, meaningless affairs. The methyl groups could become married permanently to the DNA, getting replicated right along with it through a hundred generations. As in any good marriage, moreover, the attachment of the methyl groups significantly altered the behavior of whichever gene they wed, inhibiting its transcription, much like a jealous spouse. It did so, Razin and Cedar showed, by tightening the thread of DNA as it wrapped around a molecular spool, called a histone, inside the nucleus. The tighter it is wrapped, the harder to produce proteins from the gene.

Consider what that means: Without a mutation to the DNA code itself, the attached methyl groups cause long-term, heritable change in gene function. Other molecules, called acetyl groups, were found to play the opposite role, unwinding DNA around the histone spool, and so making it easier for RNA to transcribe a given gene.

By the time Szyf arrived at McGill in the late 1980s, he had become an expert in the mechanics of epigenetic change. But until meeting Meaney, he had never heard anyone suggest that such changes could occur in the brain, simply due to maternal care.

"It sounded like voodoo at first," Szyf admits. "For a molecular biologist, anything that didn't have a clear molecular pathway was not serious science. But the longer we talked, the more I realized that maternal care just might be capable of causing changes in DNA methylation, as crazy as that sounded. So Michael and I decided we'd have to do the experiment to find out."

Actually, they ended up doing a series of elaborate experiments. With the assistance of postdoctoral researchers, they began by selecting mother rats who were either highly attentive or highly inattentive. Once a pup had grown up into adulthood, the team examined its hippocampus, a brain region essential for regulating the stress response. In the pups of inattentive mothers, they found that genes regulating the production of glucocorticoid receptors, which regulate sensitivity to stress hormones, were highly methylated; in the pups of conscientious moms, the genes for the glucocorticoid receptors were rarely methylated.



Methylation just gums up the works. So the less the

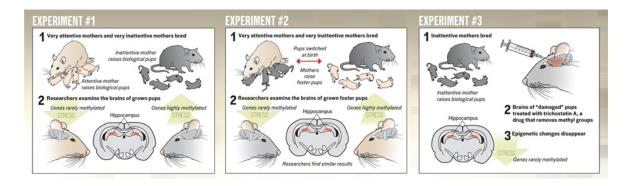
better when it comes to transcribing the affected gene. In this case, methylation associated with miserable mothering prevented the normal number of glucocorticoid receptors from being transcribed in the baby's hippocampus. And so for want of sufficient glucocorticoid receptors, the rats grew up to be nervous wrecks.

To demonstrate that the effects were purely due to the mother's behavior and not her genes, Meaney and colleagues performed a second experiment. They took rat pups born to inattentive mothers and gave them to attentive ones, and vice versa. As they predicted, the rats born to attentive mothers but raised by inattentive ones grew up to have low levels of glucocorticoid receptors in their hippocampus and behaved skittishly. Likewise, those born to bad mothers but raised by good ones grew up to be calm and brave and had high levels of glucocorticoid receptors.

Before publishing their findings, Meaney and Szyf conducted a third crucial experiment, hoping to overwhelm the inevitable skeptics who would rise up to question their results. After all, it could be argued, what if the epigenetic changes observed in the rats' brains were not directly causing the behavioral changes in the adults, but were merely co-occurring? Freud certainly knew the enduring power of bad mothers to screw up people's lives. Maybe the emotional effects were unrelated to the epigenetic change.

To test that possibility, Meaney and Szyf took yet another litter of rats raised by rotten mothers. This time, after the usual damage had been done, they infused their brains with trichostatin A, a drug that can remove methyl groups. These animals showed none of the behavioral deficits usually seen in such offspring, and their brains showed none of the epigenetic changes.

"It was crazy to think that injecting it straight into the brain would work," says Szyf. "But it did. It was like rebooting a computer."



Jay Smith/DISCOVER

Despite such seemingly overwhelming evidence, when the pair wrote it all up in a paper, one of the reviewers at a top science journal refused to believe it, stating he had never before seen evidence that a mother's behavior could cause epigenetic change.

"Of course he hadn't," Szyf says. "We wouldn't have bothered to report the study if it had already been proved."

In the end, their landmark paper, "Epigenetic programming by maternal behavior," was published in June 2004 in the journal *Nature Neuroscience*.

Meaney and Szyf had proved something incredible. Call it postnatal inheritance: With no changes to their

genetic code, the baby rats nonetheless gained genetic attachments due solely to their upbringing — *epi*genetic additions of methyl groups sticking like umbrellas out the elevator doors of their histones, gumming up the works and altering the function of the brain.

The Beat Goes On

Together, Meaney and Szyf have gone on to publish some two-dozen papers, finding evidence along the way of epigenetic changes to many other genes active in the brain. Perhaps most significantly, in a study led by Frances Champagne — then a graduate student in Meaney's lab, now an associate professor with her own lab at Columbia University in New York — they found that inattentive mothering in rodents causes methylation of the genes for estrogen receptors in the brain. When those babies grow up, the resulting decrease of estrogen receptors makes them less attentive to *their* babies. And so the beat goes on.

As animal experiments continue apace, Szyf and Meaney have entered into the next great step in the study of behavioral epigenetics: human studies. In a 2008 paper, they compared the brains of people who had committed suicide with the brains of people who had died suddenly of factors other than suicide. They found excess methylation of genes in the suicide brains' hippocampus, a region critical to memory acquisition and stress response. If the suicide victims had been abused as children, they found, their brains were more methylated.

Why can't your friend "just get over" her upbringing by an angry, distant mother? Why can't she "just snap out of it"? The reason may well be due to methyl groups that were added in childhood to genes in her brain, thereby handcuffing her mood to feelings of fear and despair.

Of course, it is generally not possible to sample the brains of living people. But examining blood samples in humans is routine, and Szyf has gone searching there for markers of epigenetic methylation. Sure enough, in 2011 he reported on a genome-wide analysis of blood samples taken from 40 men who participated in a British study of people born in England in 1958.

All the men had been at a socioeconomic extreme, either very rich or very poor, at some point in their lives ranging from early childhood to mid-adulthood. In all, Szyf analyzed the methylation state of about 20,000 genes. Of these, 6,176 genes varied significantly based on poverty or wealth. Most striking, however, was the finding that genes were more than twice as likely to show methylation changes based on family income during early childhood versus economic status as adults.

Timing, in other words, matters. Your parents winning the lottery or going bankrupt when you're 2 years old will likely affect the epigenome of your brain, and your resulting emotional tendencies, far more strongly than whatever fortune finds you in middle age.

Last year, Szyf and researchers from Yale University published another study of human blood samples, comparing 14 children raised in Russian orphanages with 14 other Russian children raised by their



Alison Mackey/DISCOVER

biological parents. They found far more methylation in the orphans' genes, including many that play an important role in neural communication and brain development and function.

"Our study shows that the early stress of separation from a biological parent impacts long-term programming of genome function; this might explain why adopted children may be particularly vulnerable to harsh parenting in terms of their physical and mental health," said Szyf's co-author, psychologist Elena Grigorenko of the Child Study Center at Yale. "Parenting adopted children might require much more nurturing care to reverse these changes in genome regulation."

A case study in the epigenetic effects of upbringing in humans can be seen in the life of Szyf's and Meaney's onetime collaborator, Frances Champagne. "My mom studied prolactin, a hormone involved in maternal behavior. She was a driving force in encouraging me to go into science," she recalls. Now a leading figure in the study of maternal influence, Champagne just had her first child, a daughter. And epigenetic research has taught her something not found in the *What to Expect* books or even her mother's former lab.

"The thing I've gained from the work I do is that stress is a big suppressor of maternal behavior," she says. "We see it in the animal studies, and it's true in humans. So the best thing you can do is not to worry all the time about whether you're doing the right thing. Keeping the stress level down is the most important thing. And tactile interaction — that's certainly what the good mother rats are doing with their babies. That sensory input, the touching, is so important for the developing brain."

The Mark Of Cain

The message that a mother's love can make all the difference in a child's life is nothing new. But the ability of epigenetic change to persist across generations remains the subject of debate. Is methylation

transmitted directly through the fertilized egg, or is each infant born pure, a methylated virgin, with the attachments of methyl groups slathered on solely by parents after birth?

Neuroscientist Eric Nestler of the Icahn School of Medicine at Mount Sinai in New York has been seeking an answer for years. In one study, he exposed male mice to 10 days of bullying by larger, more aggressive mice. At the end of the experiment, the bullied mice were socially withdrawn.

To test whether such effects could be transmitted to the next generation, Nestler took another group of bullied mice and bred them with females, but kept them from ever meeting their offspring.

Despite having no contact with their depressed fathers, the offspring grew up to be hypersensitive to stress. "It was not a subtle effect; the offspring were dramatically more susceptible to developing signs of depression," he says.

In further testing, Nestler took sperm from defeated males and impregnated females through in vitro fertilization. The offspring did not show most of the behavioral abnormalities, suggesting that epigenetic transmission may not be at the root. Instead, Nestler proposes, "the female might know she had sex with a loser. She knows it's a tainted male she had sex with, so she cares for her pups differently," accounting for the results.

Despite his findings, no consensus has yet emerged. The latest evidence, published in the Jan. 25 issue of the journal *Science*, suggests that epigenetic changes in mice are usually erased, but not always. The erasure is imperfect, and sometimes the affected genes may make it through to the next generation, setting the stage for transmission of the altered traits in descendants as well.



What's Next?

The studies keep piling on. One line of research traces

memory loss in old age to epigenetic alterations in brain neurons. Another connects post-traumatic stress disorder to methylation of the gene coding for neurotrophic factor, a protein that regulates the growth of neurons in the brain.

If it is true that epigenetic changes to genes active in certain regions of the brain underlie our emotional and intellectual intelligence — our tendency to be calm or fearful, our ability to learn or to forget — then the question arises: Why can't we just take a drug to rinse away the unwanted methyl groups like a bar of epigenetic Irish Spring?

The hunt is on. Giant pharmaceutical and smaller biotech firms are searching for epigenetic compounds to boost learning and memory. It has been lost on no one that epigenetic medications might succeed in treating depression, anxiety and post-traumatic stress disorder where today's psychiatric drugs have failed.

But it is going to be a leap. How could we be sure that epigenetic drugs would scrub clean only the dangerous marks, leaving beneficial — perhaps essential — methyl groups intact? And what if we could create a pill potent enough to wipe clean the epigenetic slate of all that history wrote? If such a pill could free the genes within your brain of the epigenetic detritus left by all the wars, the rapes, the abandonments and cheated childhoods of your ancestors, would you take it?